

Fiber Optic Indoor/outdoor 3 mm Drop Cable Stub Assembly, LC/APC, 30

Product Classification

Regional Availability EMEA

Product Type Fiber drop cable assembly

Product Series FID

Ordering Note For custom cable assembly lengths, please contact your local

CommScope representative

General Specifications

Cable TypeStapleable - Round

Connector A, quantity

 Color, boot A
 Green

 Color, connector A
 Green

 Interface, Connector A
 LC/APC

 Interface Feature, connector A
 Male

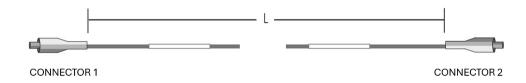
Interface, Connector B Unterminated

Jacket Color Black
Total Fibers, quantity 1

Dimensions

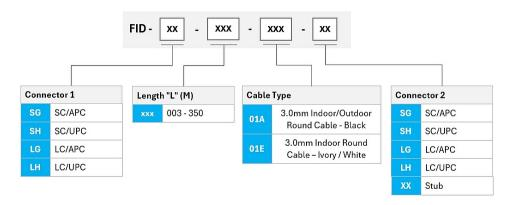
Cable Assembly Length30 m | 98.425 ftCable Outer Diameter3.0 mm (0.12 in)

Dimension Drawing

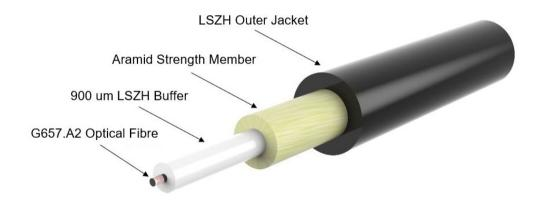




Ordering Tree



Representative Image



Material Specifications

Jacket Material Low Smoke Zero Halogen (LSZH)

Mechanical Specifications

Minimum Bend Radius, loaded50 mm1.969 inMinimum Bend Radius, unloaded30 mm1.181 in

Page 2 of 7

Tensile Load, long term, maximum 30 N | 6.744 lbf

Tensile Load, short term, maximum 100 N | 22.481 lbf

Cable Crush Resistance, maximum 10 N/mm | 57.101 lb/in

Optical Specifications

Fiber Mode Singlemode

Fiber Type G.657.A2, TeraSPEED®

Insertion Loss, maximum, connector A 0.25 dB

Return Loss, minimum, connector A 60 dB

Environmental Specifications

Installation temperature $-20 \,^{\circ}\text{C}$ to $+60 \,^{\circ}\text{C}$ (-4 $^{\circ}\text{F}$ to $+140 \,^{\circ}\text{F}$)

Operating Temperature $-40 \,^{\circ}\text{C} \text{ to } +70 \,^{\circ}\text{C} \text{ (-40 }^{\circ}\text{F to } +158 \,^{\circ}\text{F)}$

Storage Temperature $-40 \,^{\circ}\text{C to} + 75 \,^{\circ}\text{C} \, (-40 \,^{\circ}\text{F to} + 167 \,^{\circ}\text{F})$

EN50575 CPR Cable EuroClass Fire Performance Dca

Environmental SpaceIndoor/OutdoorJacket UV ResistanceUV stabilizedQualification StandardsIEC 60794-1-2

Packaging and Weights

Packaging quantity

Weight, net 0.31 kg | 0.683 lb

Regulatory Compliance/Certifications

Agency Classification

CHINA-ROHS Below maximum concentration value

REACH-SVHC Compliant as per SVHC revision on www.commscope.com/ProductCompliance

ROHS Compliant UK-ROHS Compliant



Included Products

810010113/DB C-001-DN-8G1-M01BK/30D/D- Indoor/Outdoor Fiber Optic Drop cable, 1 Fiber G657 A2 0.9mm tight buffer. Breaking load Max 2000N. Suitable for installation under overhead power lines ≤11kV, vertical clearance ≥1.8m.

Page 3 of 7



UK00

810010113/DB | C-001-DN-8G1-M01BK/30D/D-UK00



Indoor/Outdoor Fiber Optic Drop cable, 1 Fiber G657 A2 0.9mm tight buffer. Breaking load Max 2000N. Suitable for installation under overhead power lines ≤11kV, vertical clearance ≥1.8m.

Fire retardant Outside plant LSZH jacket grade, suitable for drop / aerial installations of up to 68 m. Can be routed indoor.

Product Classification

Regional Availability

Asia | Australia/New Zealand | EMEA | North America

Portfolio CommScope®

Product Type Fiber indoor/outdoor cable

General Specifications

Cable Type Drop | Tight buffer

Construction Type All Dielectric | Non-armored

Subunit TypeGel-freeJacket ColorBlackJacket MarkingMeters

Jacket Marking Method Inkjet

Jacket Marking Text COMMSCOPE GB OPTICAL CABLE 810010113/DB 1x G657A2 SM LSZH

[DOM] [SERIAL NUMBER] [METER MARK]

Subunit, quantity 1

Fibers per Subunit, quantity 1

Total Fiber Count 1

Dimensions

Buffer Tube/Subunit Diameter0.9 mm | 0.035 inDiameter Over Jacket3 mm | 0.118 in

Representative Image



810010113/DB | C-001-DN-8G1-M01BK/30D/D-UK00



Material Specifications

Jacket Material Low Smoke Zero Halogen (LSZH)

Mechanical Specifications

Minimum Bend Radius, loaded30 mm1.181 inTensile Load, long term, maximum300 N67.443 lbfTensile Load, short term, maximum620 N139.382 lbf

Compression 20 N/mm | 114.203 lb/in

Compression Test Method IEC 60794-1 E3

Impact 2 N-m | 17.701 in lb

Impact Test Method IEC 60794-1 E4

Strain See long and short term tensile loads

Strain Test Method IEC 60794-1 E1

Twist 10 cycles

Twist Test Method IEC 60794-1 E7

Optical Specifications

Fiber Type G.657.A2, TeraSPEED®

COMMSC PE°

810010113/DB | C-001-DN-8G1-M01BK/30D/D-UK00

Environmental Specifications

Installation temperature $-10 \,^{\circ}\text{C}$ to $+60 \,^{\circ}\text{C}$ (+14 $^{\circ}\text{F}$ to +140 $^{\circ}\text{F}$)

Operating Temperature $-30 \,^{\circ}\text{C}$ to $+65 \,^{\circ}\text{C}$ (-22 $^{\circ}\text{F}$ to +149 $^{\circ}\text{F}$)

Storage Temperature $-30 \,^{\circ}\text{C} \text{ to } +60 \,^{\circ}\text{C} \, (-22 \,^{\circ}\text{F to } +140 \,^{\circ}\text{F})$

Cable Qualification Standards IEC 60794-1-2

EN50575 CPR Cable EuroClass Fire PerformanceDcaEN50575 CPR Cable EuroClass Smoke Ratings1aEN50575 CPR Cable EuroClass Droplets Ratingd0EN50575 CPR Cable EuroClass Acidity Ratinga1

Environmental Space Aerial | Drop | Ducted | Indoor/Outdoor

Flame Test Listing EN 50399

Flame Test Method | IEC 60332-1-2 | IEC 60754-2 | IEC 61034-2

Jacket UV Resistance UV stabilized

Water Penetration 24 h

Water Penetration Test Method IEC 60794-1 F5

Environmental Test Specifications

Temperature Cycle $-30 \,^{\circ}\text{C}$ to $+60 \,^{\circ}\text{C}$ (-22 $^{\circ}\text{F}$ to $+140 \,^{\circ}\text{F}$)

Temperature Cycle Test Method IEC 60794-1-22 F1

Packaging and Weights

Cable weight 8.7 kg/km | 5.846 lb/kft

Regulatory Compliance/Certifications

Agency Classification

CHINA-ROHS Below maximum concentration value

REACH-SVHC Compliant as per SVHC revision on www.commscope.com/ProductCompliance

ROHS Compliant UK-ROHS Compliant



* Footnotes

Operating Temperature Specification applicable to non-terminated bulk fiber cable

COMMSCOPE®