		8	7	6			5
	ITEM	PART NO.	DESCRIPTION	DESCRIPTION		WEIGHT	
	1	RMSSM03	15-50 Tieback Ringmoun	15-50 Tieback Ringmount Weldment		29.47 LBS	
Ī	2	RMSS01	RM-SS Tieback Ai	ngle	2	27.78 LBS	
	3	MT38240	5/8" X 40" GALV THREA	5/8" X 40" GALV THREADED ROD		3.46 LBS	]
	4	GWL-05	5/8" GALV LOCK W	ASHER	6	0.00 LBS	
	5	GN-05	5/8" GALV HEX N	NUT	6	0.04 LBS	
	6	GB-0520A	5/8" X 2" GALV BOLT K	IT (A325)	4	0.27 LBS	

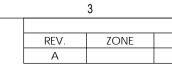
D

С

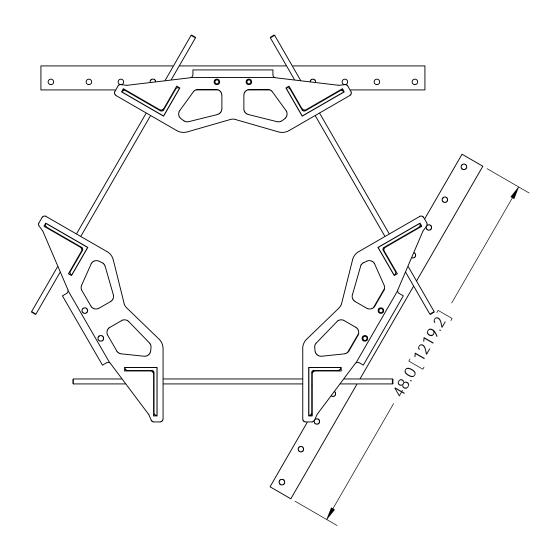
В

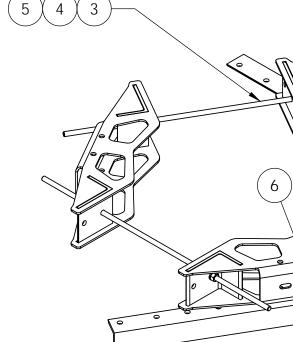
А

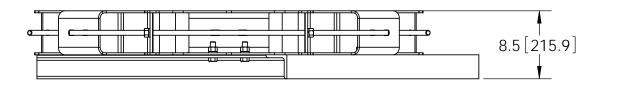
8



4







6

5

NOTES: 1. ALL METRIC DIMENSIONS ARE IN BRACKETS. 2. FITS MONOPOLES 15"-50". 3. FIELD CUT ALL-THREAD AS NEEDED.

7

These drawings and specifications are the of CommScope Inc. and may be used or purpose authorized in writing by Con	proprietary property ly for the specific	drawn by: MSM	sheet: 1 of 1
ALL DIMENSIONS ARE IN INCHES	U.O.S.	CHECKED BY: TP	scale: NTS
TOLERANCES UNLESS OTHERWISE S $X = \pm .12$ ANGLES $XX = \pm .06$ FRACTION	±2°	DATE: 10/22/12	MATERIAL: A36, A529
.XXX= ± .03 REMOVE BURRS AND BREAK ED	- /	REVISION:	GALV A123
DO NOT SCALE THIS	A	WEIGHT 167.49 LBS	
Λ		2	

REVISIONS DESCRIPTION BY DATE INITIAL RELEASE MSM 10/22/12	2	1		1	
INITIAL RELEASE MSM 10/22/12					]
	DESCRIPTION			DATE	1
	INITIAL RELEASE		MSM	10/22/12	1
	(1)				D
			2		C

	PART NUMBER RM-SS-M2	/
	15-50 RM-SS TieBack	
	ASSEMBLY DRAWING	
)		
S	Hickory, NC 28602 U.S.A.	
	2 1	

В