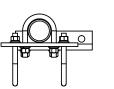
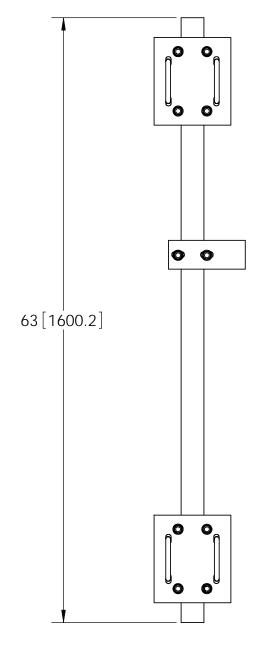
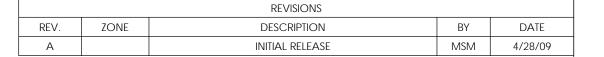
_					
	ITEM	PART NO.	DESCRIPTION	QTY.	WEIGHT
	1	MT-650-63	\emptyset 2.375" OD x 63" PIPE	1	19.25 LBS
	2	TFMSS01	Tower Face Mount Stiffarm	1	2.92 LBS
	3	SEE TABLE	CROSSOVER PLATE \emptyset 2.375" O.D. TO \emptyset 3.5" O.D.	2	-
ſ	4	GUB-4240	1/2" X 2-1/2" X 4" GALV U-BOLT	1	1.45 LBS

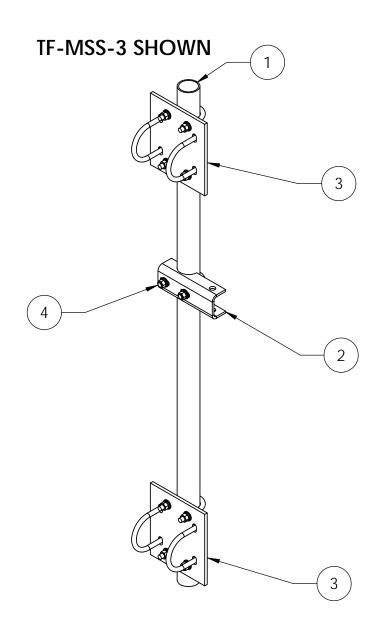




NOTES:

1. ALL METRIC DIMENSIONS ARE IN BRACKETS.





TOWER FACE MOUNT STRUT SUPPORT SERIES

PART NO.	DESCRIPTION	WEIGHT	XP-2020	XP-2030	XP-2040	
TF-MSS-2	Tower Face Mount Strut Support 2-3/8"OD x 2-3/8" OD	41.33 LBS	2	-	-	
TF-MSS-3	Tower Face Mount Strut Support 2-3/8"OD x 3-1/2" OD	43.82 LBS	-	2	-	
TF-MSS-4	Tower Face Mount Strut Support 2-3/8"OD x 4-1/2" OD	47.26 LBS	-	-	2	

These drawings and specifications are the proprietary property of ANDREW CORPORATION and may be used only for the specific purpose authorized in writing by Andrew Corporation.	MSM	1 of 2	TF-MSS SERIES
<u> </u>	CHECKED BY:	SCALE:	DESCRIPTION:
ALL DIMENSIONS ARE IN INCHES U.O.S. TOLERANCES UNLESS OTHERWISE SPECIFIED:	TP	NTS	Tower Face Mount Strut Support Series
$X = \pm .12$ ANGLES $\pm 2^{\circ}$ $XX = \pm .06$ FRACTIONS $\pm 1/32$	04/28/09	A36, A53	DRAMING TYPE: ASSEMBLY DRAWING
.XXX= ± .03	REVISION:	FINISH: GALV A123	
REMOVE BURRS AND BREAK EDGES .005	Α	WEIGHT	WESTCHESTER, IL. 60154
DO NOT SCALE THIS PRINT		SEE CHART	

