MC-K14S-9-72



Monopole Co-location T-Frame Kit, 10 in to 30 in OD, 14 ft face, includes pipe

OBSOLETE

| This product was discontinued on: August 18, 2022 | |
|---|---|
| Replaced By: | |
| MC-K14M-9-72 | Monopole Co-location T-Frame kit, 12 in to 50 in OD, 14 ft 6 in face, includes pipe |

Product Classification

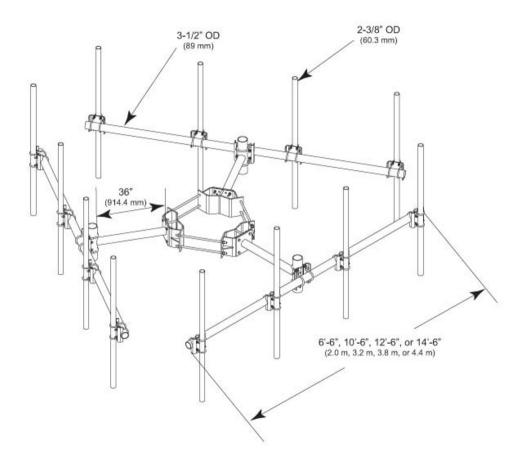
| Product Type | Monopole T-frame kit |
|----------------------------|------------------------------------|
| General Specifications | |
| Mounting | Monopole, 254–762 mm (10–30 in) OD |
| Pipe, quantity | 9 |
| Sectors, quantity | 3 |
| Dimensions | |
| Height | 1,828.8 mm 72 in |
| Face Width | 4.42 m 14.5 ft |
| Width | 4,419.6 mm 174 in |
| Length | 914.4 mm 36 in |
| Pipe Length | 1,828.8 mm 72 in |
| Mounting Diameter, maximum | 762 mm 30 in |
| Mounting Diameter, minimum | 254 mm 10 in |
| Pipe Outer Diameter | 60.96 mm 2.4 in |
| Stand-off Distance | 914.4 mm 36 in |

Page 1 of 10



MC-K14S-9-72

Outline Drawing



Material Specifications

Material Type

Hot dip galvanized steel

Mechanical Specifications

| Wind Rating | 120 mph (BWS) at 150 ft AGL 140 mph (3-second gust) at 150 ft AGL using Exposure D per FBC |
|-------------------------|--|
| Wind Rating Criteria | Four 72 in x 8 in panel antennas per sector |
| Wind Rating Test Method | TIA/EIA-222 |

Packaging and Weights

| Included | Cellular pipe frames Pipe mounts Ring mount Stand-off arms |
|--------------------|--|
| Packaging quantity | 1 |
| Weight, net | 511.38 kg 1,127.4 lb |

Page 2 of 10



MC-K14S-9-72

Regulatory Compliance/Certifications

Agency Classification

ISO 9001:2015 Designed, manufactured and/or distributed under this quality management system

Included Products

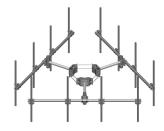
| MC-K14S-B | - | Monopole Co-location T-Frame Kit, 10 in to 30 in OD, 14 ft face, pipe ordered separately |
|-----------|---|--|
| MT-219-H | - | Pipe Mount Kit - 2-3/8" TO 3-1/2" PIPE - pipe not included |
| MT-651 | - | Plain End Pipe, 2-3/8 in OD x 72 in .120" A500C 46Ksi |

* Footnotes

| Wind Rating | BWS-Base Wind Speed; FBC-Florida | Building Code |
|---------------------------------------|----------------------------------|---------------|
| · · · · · · · · · · · · · · · · · · · | , | |



MC-K14S-B



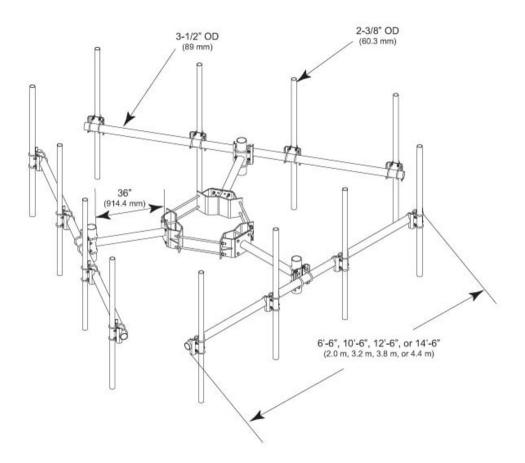
Monopole Co-location T-Frame Kit, 10 in to 30 in OD, 14 ft face, pipe ordered separately

| Product Classification | |
|----------------------------|------------------------------------|
| Product Type | Monopole T-frame kit |
| General Specifications | |
| Mounting | Monopole, 254–762 mm (10–30 in) OD |
| Pipe, quantity | 0 |
| Sectors, quantity | 3 |
| Dimensions | |
| Height | 254 mm 10 in |
| Face Width | 4.42 m 14.5 ft |
| Width | 4,419.6 mm 174 in |
| Length | 914.4 mm 36 in |
| Mounting Diameter, maximum | 762 mm 30 in |
| Mounting Diameter, minimum | 254 mm 10 in |
| Pipe Outer Diameter | 60.96 mm 2.4 in |
| Stand-off Distance | 914.4 mm 36 in |

Page 4 of 10



Outline Drawing



Material Specifications

Material Type

Hot dip galvanized steel

Mechanical Specifications

| Wind Rating | 120 mph (BWS) at 150 ft AGL $~~ ~~$ 140 mph (3-second gust) at 150 ft AGL using Exposure D per FBC |
|-------------------------|--|
| Wind Rating Criteria | Four 72 in x 8 in panel antennas per sector |
| Wind Rating Test Method | TIA/EIA-222 |

Packaging and Weights

| Included | Cellular pipe frames Ring mount Stand-off arms |
|--------------------|--|
| Packaging quantity | 1 |
| Weight, net | 377.389 kg 832 lb |

Page 5 of 10



Regulatory Compliance/Certifications

Agency Classification

ISO 9001:2015 Designed, manufactured and/or distributed under this quality management system

* Footnotes

Wind Rating BWS—Base Wind Speed; FBC—Florida Building Code





MT-219-H



Pipe Mount Kit - 2-3/8" TO 3-1/2" PIPE - pipe not included

| Pipe mount kit |
|--|
| |
| Pipe, 60.3 mm (2-3/8 in) OD Pipe, 88.9 mm (3-1/2 in) OD |
| |
| 254 mm 10 in |
| 127 mm 5 in |
| 127 mm 5 in |
| 88.9 mm 3.5 in |
| 60.325 mm 2.375 in |
| |
| Hot dip galvanized steel |
| |

Packaging and Weights

| Included | Crossover bracket U-bolts |
|--------------------|-----------------------------|
| Packaging quantity | 1 |
| Weight, net | 4.9 kg 10.803 lb |

Regulatory Compliance/Certifications

| Agency | Classification |
|---------------|--|
| CHINA-ROHS | Below maximum concentration value |
| ISO 9001:2015 | Designed, manufactured and/or distributed under this quality management system |
| REACH-SVHC | Compliant as per SVHC revision on www.andrew.com/ProductCompliance |
| ROHS | Compliant |
| UK-ROHS | Compliant |

Page 7 of 10







Page 8 of 10



MT-651



Plain End Pipe, 2-3/8 in OD x 72 in .120" A500C 46Ksi

Product Classification

Product Type

Plain end pipe

1

General Specifications

Pipe, quantity

Dimensions

| Height | 60.96 mm 2.4 in |
|---------------------|--------------------|
| Width | 60.96 mm 2.4 in |
| Length | 1,828.8 mm 72 in |
| Pipe Length | 1,828.8 mm 72 in |
| Pipe Outer Diameter | 60.96 mm 2.4 in |
| Material Thickness | 3.048 mm 0.12 in |

Material Specifications

| Material Type | A500 Hot dip galvanized steel |
|-------------------|---------------------------------|
| Material Grade | С |
| Material Strength | 46 KSI |

Packaging and Weights

| Included | Pipe |
|--------------------|------------------|
| Packaging quantity | 1 |
| Weight, net | 8 kg 17.637 lb |

Regulatory Compliance/Certifications

| Agency | Classification |
|---------------|--|
| CHINA-ROHS | Above maximum concentration value |
| ISO 9001:2015 | Designed, manufactured and/or distributed under this quality management system |

Page 9 of 10



MT-651

ROHS

UK-ROHS

50

Compliant/Exempted Compliant/Exempted

Page 10 of 10

